UNITED STATES SECURITIES AND EXCHANGE COMMISSION

WASHINGTON, DC 20549

FORM 8-K

CURRENT REPORT
Pursuant to Section 13 or 15(d)
of the Securities Exchange Act of 1934

Date of report (Date of earliest event reported): April 25, 2024

NOV INC.

(Exact Name of Registrant as Specified in Charter)

Delaware (State or Other Jurisdiction of Incorporation) 1-12317 (Commission File Number) 76-0475815 (I.R.S. Employer Identification No.)

10353 Richmond Ave. Houston, Texas (Address of Principal Executive Offices)

77042 (Zip Code)

Registrant's Telephone Number, Including Area Code 346-223-3000

(Former Name or Former Address, if Changed Since Last Report)

Check the appropriate box below if the Form 8-K filing is intended to simultaneously satisfy the filing obligation of the registrant under any of the following provisions (see

General Ins	truction A.2. below):									
	Written communication pursuant to Rule 425 under the	Securities Act (17 CFR 230.425)								
	Soliciting material pursuant to Rule 14a-12 under the E	Exchange Act (17 CFR 240.14a-12)								
	Pre-commencement communication pursuant to Rule 14d-2(b) under the Exchange Act (17 CFR 240.14d-2(b))									
	□ Pre-commencement communication pursuant to Rule 13e-4(c) under the Exchange Act (17 CFR 240.13e-4(c))									
Securities re	egistered pursuant to Section 12(b) of the Act:									
	Title of each class	Trading Symbol(s)	Name of each exchange on which registered							
Common Stock, par value \$0.01 per share		NOV	New York Stock Exchange							
the Securiti	check mark whether the registrant is an emerging growth of es Exchange Act of 1934 (§240.12b-2 of this chapter).	company as defined in Rule 405 of the Securities	s Act of 1933 (§230.405 of this chapter) or Rule 12b-2 of							
_	ing growth company, indicate by check mark if the registra standards provided pursuant to Section 13(a) of the Excha		period for complying with any new or revised financial							

Item 2.02 Results of Operations and Financial Condition

On April 25, 2024, NOV Inc. issued a press release announcing earnings for the quarter ended March 31, 2024 and conference call in connection therewith. A copy of the release is furnished herewith as Exhibit 99.1 and incorporated herein by reference. A presentation to accompany the conference call, which contains certain historical and forward-looking information relating to the Company (the "Presentation Materials"), has been made available on its website at www.nov.com. A copy of the Presentation Materials is attached hereto as Exhibit 99.2 and incorporated herein by reference.

Item 7.01 Regulation FD Disclosure

On April 25, 2024, the Company also announced its intention to introduce a return of capital plan under which the Company plans to return at least 50% of excess free cash flow (defined as cash flow from operations less capital expenditures and other investments, including acquisitions) on an annual basis, through a return of capital framework employing a combination of base dividends, share repurchases, and supplemental dividends. The Company stated that it expects to increase its quarterly cash dividend on its common stock from \$0.05 per share to \$0.075 per share, a 50% increase. The first increased quarterly dividend of \$0.075 per share is anticipated to be paid out during the quarter ended June 30, 2024, however, the declaration and payment of future dividends are subject to the sole discretion of the Company's Board of Directors. Subject to the approval of the Company's Board of Directors, the Company also intends to declare a supplemental dividend during the quarter ended June 30, 2025. The amount of such supplemental dividend is expected to be a minimum of 50% of the excess free cash flow less capital returned to shareholders via base quarterly dividends and share repurchases during 2024.

Item 8.01 Other Events

On April 25, 2024, the Company also announced that its Board of Directors authorized and approved a share repurchase program for up to \$1 billion of the currently outstanding shares of the Company's common stock over a period of 36 months. Under the share repurchase program, the Company may repurchase shares from time to time through open market purchases, in privately negotiated transactions or by other means, including through the use of trading plans intended to qualify under Rule 10b5-1 under the Securities Exchange Act of 1934 (the "Exchange Act"), as amended, in accordance with applicable securities laws and other restrictions, including Rule 10b-18. The timing and total amount of any stock repurchases will depend upon business, economic and market conditions, corporate and regulatory requirements, prevailing stock prices and other considerations. Information regarding share repurchases will be available in the Company's periodic reports on Form 10-Q and 10-K filed with the Securities and Exchange Commission as required by the applicable rules of the Exchange Act.

The information contained in Item 2.02 and 7.01 of this Current Report, including Exhibits 99.1 and 99.2, shall not be deemed to be "filed" for purposes of Section 18 of the Exchange Act or otherwise subject to the liabilities of that section, nor shall it be incorporated by reference into a filing under the Securities Act of 1933, or the Exchange Act, except as shall be expressly set forth by specific reference in such a filing.

Forward-Looking Statements

This report on Form 8-K contains forward-looking statements within the meaning of Section 27A of the Securities Act of 1933 and Section 21E of the Securities Exchange Act of 1934. Such statements are subject to a number of risks, uncertainties and assumptions, including the factors described in the Company's most recent periodic reports and other documents filed with the Securities and Exchange Commission (the "SEC"), which are available free of charge at the SEC's website at www.sec.gov or the Company's website at www.nov.com. The Company cautions you that forward-looking statements are not guarantees of future performance and that actual results or developments may differ materially from those projected or implied in these statements.

Item 9.01 Financial Statements and Exhibits

(d) Exhibits

The following exhibit is provided as part of the information furnished under Item 2.02, 7.01 and Item 8.01 of this Current Report on Form 8-K:

- 99.1 NOV Inc. press release dated April 25, 2024 announcing the earnings results for the quarter ended March 31, 2024, return of capital framework, \$1 billion share repurchase authorization, and plan to increase dividend 50%.
- 99.2 <u>Presentation Materials dated April 26, 2024</u>
- 104 Cover Page Interactive Data File (embedded within the Inline XBRL document).

SIGNATURES

Pursuant to the requirements of the Securities Exchange Act of 1934, the registrant has duly cauthorized.	aused this report to be signed on its behalf by the undersigned hereunto duly
Date: April 26, 2024	NOV INC.
	/s/ Brigitte M. Hunt
	Brigitte M. Hunt
	Vice President



NEWS Contact: Amie D'Ambrosio (713) 375-3826

FOR IMMEDIATE RELEASE

NOV REPORTS FIRST QUARTER 2024 RESULTS, RETURN OF CAPITAL FRAMEWORK, \$1 BILLION SHARE REPURCHASE AUTHORIZATION, AND PLAN TO INCREASE DIVIDEND 50%

- Revenue of \$2.16 billion, an increase of 10% year-over-year
- Operating Profit of \$162 million, an increase of \$36 million year-over-year
- Net Income of \$119 million, down \$7 million year-over-year
- Fully diluted earnings per share of \$0.30, down \$0.02 year-over-year
- Adjusted EBITDA* of \$241 million, an increase of \$46 million year-over-year
- Expects to return at least 50% of Excess Free Cash Flow* annually through base dividends, repurchases, and supplemental dividends
- Board authorization to repurchase up to \$1.00 billion of shares over three years
- Expects to increase base dividend by 50% beginning in June 2024

HOUSTON, TX, April 25, 2024 NOV Inc. (NYSE: NOV) today reported first quarter 2024 revenues of \$2.16 billion, an increase of 10 percent compared to the first quarter of 2023. Net income was \$119 million, or 5.5 percent of sales, a decrease of \$7 million compared to the first quarter of 2023 primarily due to a higher tax rate and lower income from unconsolidated entities. Operating profit was \$162 million, or 7.5 percent of sales. The Company recorded a net pre-tax credit of \$3 million within Other Items (see Corporate Information for additional details). Adjusted EBITDA increased 24 percent year-over-year to \$241 million, or 11.2 percent of sales.

NOV also announced its plan to return at least 50 percent of Excess Free Cash Flow (defined as cash flow from operations less capital expenditures and other investments, including acquisitions) on an annual basis, through a return of capital framework employing a combination of base dividends, share repurchases, and supplemental dividends. NOV's board of directors approved a share repurchase program for up to \$1.00 billion of the currently outstanding shares of the Company's common stock over a period of 36 months, and the Company announced it expects to increase NOV's base dividend by 50 percent beginning in June 2024.

"NOV had a solid start to 2024," stated Clay Williams, Chairman, President, and CEO. "Ten percent year-over-year revenue growth for the first quarter was led by very strong growth in both international land and offshore markets. We continue to see high interest in new digital, automation and performance technologies NOV has introduced that are delivering safer and more efficient oilfield operations. We believe these will provide the Company a foundation for continued growth for the next several years as operators press for lower emissions, and improved operating and financial performance.

^{*} Adjusted EBITDA, Free cash flow, and Excess Free Cash Flow are non-GAAP measures, see "Non-GAAP Financial Measures," "Reconciliation of Cash Flows from Operating Activities to Free Cash Flow" and "Reconciliation of Adjusted EBITDA to Net Income" below.

"Seasonal changes in working capital together with two strategic acquisitions drove a net use of cash during the first quarter of 2024; however, we successfully completed the divestiture of our Pole Products business in early April and proceeds from the divestiture, along with a seasonal improvement in cash flow from operations, should meaningfully improve cash flow in the second quarter. We expect rising oilfield demand for NOV's products and technologies, normalizing working capital, and our capital-light business model to contribute to steadily improving levels of cash flow as 2024 progresses. Our outlook for this year and the next several years underpins the return of capital framework we are announcing today, demonstrating our commitment to prudently return to our shareholders a substantial amount of the cash we expect to generate, while also continuing to invest in our business."

Energy Products and Services

Energy Products and Services generated revenues of \$1,017 million in the first quarter of 2024, an increase of eight percent from the first quarter of 2023. Operating profit was \$121 million, or 11.9 percent of sales. Adjusted EBITDA increased \$20 million from the prior year to \$174 million, or 17.1 percent of sales. Growing demand from international and offshore markets in addition to market share gains in North America helped drive improved revenue and profitability.

Energy Equipment

Energy Equipment generated revenues of \$1,178 million in the first quarter of 2024, an increase of 12 percent from the first quarter of 2023. Operating profit was \$95 million, or 8.1 percent of sales, and included a credit of \$4 million in Other Items. Adjusted EBITDA increased \$25 million from the prior year to \$119 million, or 10.1 percent of sales. Improved revenue and profitability were primarily the result of strong execution on the segment's capital equipment backlog and improved demand for aftermarket products and services.

New orders booked during the quarter totaled \$390 million, representing a book-to-bill of 77 percent when compared to the \$507 million of orders shipped from backlog. Outlook for capital equipment remains positive with a sizeable order the segment expected to book in the first quarter slipping into the early part of the second quarter while final adjustments are made to product specifications. As of March 31, 2024, backlog for capital equipment orders for Energy Equipment was \$3,955 million, an increase of \$115 million from the first quarter of 2023.

Q2 and Full Year 2024 Outlook

The Company is providing financial guidance for the second quarter of 2024 and full year 2024. Guidance is based on current outlook and plans and is subject to a number of known and unknown uncertainties and risks and constitutes "forward-looking statements" within the meaning of Section 21E of the Securities Exchange Act of 1934 as further described under the Cautionary Statement below. Actual results may differ materially from the guidance set forth below.

For the second quarter management expects year-over-year consolidated revenues to increase between one to five percent and Adjusted EBITDA to be in the range of \$260 million to \$280 million. For full year 2024, management anticipates consolidated company revenue growth in the mid-single percentage range and adjusted EBITDA to be in the range of \$1.10 billion to \$1.25 billion.

Return of Capital Framework

NOV announced a return of capital framework under which it expects to return at least 50% of Excess Free Cash Flow (defined as cash flow from operations less capital expenditures and other investments, including acquisitions), through a combination of steady, quarterly base dividends, opportunistic stock buybacks, and an annual supplemental dividend to true-up returns to shareholders on an annual basis.

Associated with the plan, NOV's board of directors authorized a share repurchase program for up to \$1.00 billion of the currently outstanding shares of the Company's common stock over a period of 36 months, and management announced that it expects to increase its quarterly cash dividend on its common stock from \$0.05 per share to \$0.075 per share, a 50% increase. The first quarterly dividend of \$0.075 per share is anticipated to be paid out during the quarter ended June 30, 2024. Management also intends to recommend that the board of directors declare a supplemental dividend during the second quarter of 2025. The amount of such supplemental dividend is expected to be a minimum of 50% of NOV's Excess Free Cash Flow less capital returned to shareholders via base dividends and share repurchases during 2024. The declaration and payment of any future dividend is subject to the sole discretion of the Company's board of directors and will depend on our earnings, financial condition, capital requirements, level of indebtedness, applicable statutory and contractual restrictions and other considerations that the board of directors deems relevant.

Under the share repurchase program, the Company may repurchase shares from time to time through open market purchases, in privately negotiated transactions or by other means, including through the use of trading plans intended to qualify under Rule 10b5-1 under the Securities Exchange Act of 1934 (the "Exchange Act"), as amended, in accordance with applicable securities laws and other restrictions, including Rule 10b-18. The timing and total amount of stock repurchases will depend upon business, economic and market conditions, corporate and regulatory requirements, prevailing stock prices and other considerations.

Corporate Information

During the first quarter of 2024, NOV recorded a net credit of \$3 million in Other Items, primarily related to gains on sales of previously reserved inventory (see Reconciliation of Adjusted EBITDA to Net Income).

As of March 31, 2024, the Company had total debt of \$1.81 billion, with \$1.95 billion available on its primary revolving credit facility, and \$468 million in cash and cash equivalents.

Significant Achievements

NOV's Kaizen™ Intelligent Drilling Optimizer played a pivotal role in assisting a customer's rig automation project to secure the Engineering Excellence Award from a leading operator. The Kaizen application preemptively addresses operational challenges and improves the rate of penetration using artificial intelligence. Its adaptive nature allows the application to swiftly adapt to changing conditions, issuing optimal weight on bit and rotations per minute commands directly to the control system. The customer reported that all Kaizen-enabled wells surpassed benchmark performance in lateral drilling, with 75% exceeding benchmarks in intermediate drilling.

NOV secured a contract to provide a deoxygenation and dehydration package for a green hydrogen project being developed in Australia by an integrated energy and metals company. This is NOV's first order for hydrogen treatment technologies, which was received after completing an extensive engineering process study for treating hydrogen gas downstream from an electrolyzer. With more than 35 years of gas processing and treatment experience, NOV is well positioned for future opportunities within the budding hydrogen market.

NOV's Fiber Glass Systems (FGS) business unit continues to strengthen its position in both the Middle East and the United States. In the Middle East, NOV secured a three year contract with a national oil company, supplying up to 750 km (466 miles) of reinforced thermoplastic pipe from its Dammam, Saudi Arabia facility. The award was the result of NOV's commitment to providing innovative solutions that enhance reliability and operational efficiency of key oil and gas infrastructure in the region. In the US, NOV secured two significant contracts for spoolable pipe, totaling more than 160 km (100 miles) of FGS's Fiberspar™ spoolable pipe. These contracts, tailored to water injection and produced water management applications in New Mexico and Texas, exemplify FGS's strong relationships with key customers and its position as the preferred partner.

NOV secured a contract for an inter-array cable-lay system for a Japanese construction company's newbuild vessel, which will install subsea power cables between wind turbines for Japan's rising offshore wind market. Leveraging its expertise in offshore project execution, NOV is positioned to provide advanced integrated cable-lay systems to meet the growing infrastructure needs of offshore wind projects globally.

NOV continued to gain market traction in both land and offshore markets with its robotics offering that improves rig site safety while delivering significant performance benefits. During the quarter, NOV deployed the first ATOM RTX™ land robotics solution on a rig in Canada. This system uses three ATOM RTX robots to remove personnel from the drill floor during drilling and tripping operations. NOV also received an order for the first ATOM RTX system destined for a jack-up rig and an order with a repeat customer for a system to be deployed in the US Gulf of Mexico.

NOV secured a contract to deliver its first actively heated flexible pipe system for a deepwater gas field development in the Black Sea. NOV's proprietary solution electrically heats the bore content by running a current from a stainless steel carcass within the pipe back through carbon steel tensile armor wires, ensuring approximately 95% of the heat is dispersed inside the pipe. NOV's approach enables simplified field architecture, a more robust operational envelope, and cost savings in offshore developments.

NOV received a contract to provide a 20,000 psi (20K) subsea equipment upgrade for an ultra-deepwater drillship. The contract includes a new 20K blowout preventer (BOP) stack and RCX controls, high-pressure manifolds, an upgraded high-pressure mud system, upgrades to the rig's BOP controls and riser systems, and associated rig modification work. NOV's success in securing contracts for all 20K BOP stacks ordered to date is based on its ability to deliver ground-breaking technology and execute projects that support customers' and end users' requirements, including reaching previously inaccessible reservoirs.

NOV continued to drive increased adoption and enhanced performance of its downhole technologies in the first quarter. Customers worldwide are embracing NOV's PosiTrack™ Torsional Vibration Mitigation technology due to its ability to improve drilling efficiencies. In the Middle East, a leading operator experienced a 40% improvement in on-bottom rate of penetration by integrating the 6¾-in. PosiTrack technology into their rotary steerable system (RSS) bottomhole assembly (BHA), resulting in a 1.8-day reduction in section drilling time. In North America, NOV's Vector™ Series 55 motors, coupled with ERT™ power sections, propelled performance improvements. In the northeastern United States, a 7¼-in. Series 55RS motor enabled a RSS BHA to set a 24-hour footage record while achieving instantaneous rates of penetration of up to 1,000 ft (305 m) per hour.

NOV sold four mobile rigs with Max Completions[™]-enabled data acquisition systems to a leading service provider. The Remote Service Rig Monitoring modules in the Max Completions systems will enable the service company to remotely monitor its workover operations, driving improved efficiencies, safety, and communication between the service company, the operator, and all stakeholders involved.

NOV designed and manufactured one of the largest choke valves ever created for use on a floating production storage and offloading (FPSO) vessel offshore West Africa. The MPX120S model with 18-in. ANSI 1500 flanges and 11-in. plug and cage stellite trims were constructed from exotic duplex stainless steel, a high-performance material that can withstand the project's demanding process conditions.

NOV secured a major order of fully NACE-compliant completion and workover risers (CWORs) for deployment in Brazil. Offshore well intervention operators recognize the benefits offered by CWOR systems, which provide enhanced pressure integrity, larger internal drift diameter, and superior corrosion resistance compared to traditional casing/coupling risers. NOV also secured its first order for the new CT-M™ R connection, designed for an ultra-high-pressure completion venture in the Gulf of Mexico. The CT-M R connection enhances the established XT-M™ connection, known for its gas-tight, pressure-rated rotary-shouldered design. This innovation extends the riser's lifespan and reduces the total cost of ownership by facilitating the reconditioning of the metal-to-metal seal with minimal material loss.

NOV was awarded several contracts by a leading US geothermal developer to provide solids control technologies and services to increase drilling efficiency and reduce costs in demanding geothermal drilling environments. The chosen technologies include the TUNDRA MAX™ mud temperature control system to ensure the reliability of downhole tools in wells with temperatures exceeding 300°F (148°C), the new Alpha™ shakers to enhance fluid processing and simplify maintenance, and the Cellar Tech surface casing hangers to reduce cementing time for casing installation. As the geothermal market continues to grow, NOV has several premium solutions to optimize project outcomes and economics in these challenging drilling environments.

NOV's highly precise and reliable mixer technologies continue to gain traction in thermoplastic polymer applications in Asia. During the quarter, NOV secured an order from a repeat customer for high viscosity Kenics™ heat exchangers specifically designed for the Acrylonitrile Butadiene Styrene Copolymer (ABS) process. Successful collaboration with another customer led to NOV receiving its largest order for gas induction impeller technology needed to manufacture Chlorinated Polyvinyl Chloride (CPVC). Through this contract, NOV has established a foothold in CPVC manufacturing and is well positioned for future opportunities in this growing market. Additionally, the aggressive processing requirements for CPVC should create additional opportunities for NOV's aftermarket services.

NOV's Max Completions™ Remote Frac Monitoring (RFM) application has empowered a US-based operator to transition its non-operational personnel from field locations to its centralized hub in Houston, enabling remote management of frac operations. This solution combines visualization with real-time data aggregation and has significantly reduced the need for onsite personnel, a trend observed across the operator's last 38 fracturing jobs. By also utilizing Remote Coiled-Tubing Monitoring, the operator gains comprehensive oversight by simultaneously monitoring multiple service companies' activities, ensuring a complete view of operations.

NOV's ReedHycalog business unit achieved a milestone in Canada by surpassing the 9,000 m (29,528 ft) mark for the first time in the Duvernay region. This record was accomplished using NOV's 171 mm (6¾-in.) TK53-O4 drilling technology, covering 5,815 m (19,078 ft) at a rate of 62 m per hour (203 ft per hour), and ultimately reaching an unprecedented depth of 9,017 m (29,583 ft). This achievement also surpassed an onshore Canadian record for the longest rotary steerable system (RSS) interval at 5,276 m (17,309 ft), which also utilized a ReedHycalog drill bit.

First Quarter Earnings Conference Call

NOV will hold a conference call to discuss its first quarter 2024 results on April 26, 2024 at 10:00 AM Central Time (11:00 AM Eastern Time). The call will be broadcast simultaneously at www.nov.com/investors. A replay will be available on the website for 30 days.

About NOV

NOV (NYSE: NOV) delivers technology-driven solutions to empower the global energy industry. For more than 150 years, NOV has pioneered innovations that enable its customers to safely produce abundant energy while minimizing environmental impact. The energy industry depends on NOV's deep expertise and technology to continually improve oilfield operations and assist in efforts to advance the energy transition towards a more sustainable future. NOV powers the industry that powers the world.

Visit www.nov.com for more information.

Non-GAAP Financial Measures

This press release contains certain non-GAAP financial measures that management believes are useful tools for internal use and the investment community in evaluating NOV's overall financial performance. These non-GAAP financial measures are broadly used to value and compare companies in the oilfield services and equipment industry. Not all companies define these measures in the same way. In addition, these non-GAAP financial measures are not a substitute for financial measures prepared in accordance with GAAP and should therefore be considered only as supplemental to such GAAP financial measures. Additionally, free cash flow and Excess Free Cash Flow do not represent the Company's residual cash flow available for discretionary expenditures, as the calculation of these measures does not account for certain debt service requirements or other non-discretionary expenditures. Please see the attached schedules for reconciliations of the differences between the non-GAAP financial measures used in this press release and the most directly comparable GAAP financial measures.

Cautionary Statement for the Purpose of the "Safe Harbor" Provisions of the Private Securities Litigation Reform Act of 1995

Statements made in this press release that are forward-looking in nature are intended to be "forward-looking statements" within the meaning of Section 21E of the Securities Exchange Act of 1934 and may involve risks and uncertainties. These statements may differ materially from the actual future events or results. Readers are referred to documents filed by NOV with the Securities and Exchange Commission, including the Annual Report on Form 10-K, which identify significant risk factors which could cause actual results to differ from those contained in the forward-looking statements. These statements speak only as of the date of this document, and we undertake no obligation to update or revise the statements, except as may be required by law.

Certain prior period amounts have been reclassified in this press release to be consistent with current period presentation.

CONTACT:

Amie D'Ambrosio Director, Investor Relations (713) 375-3826 Amie.DAmbrosio@nov.com

NOV INC. CONSOLIDATED STATEMENTS OF INCOME (Unaudited) (In millions, except per share data)

Three Months Ended

		March	1 31.		Dece	December 31,		
		2024		2023	2023			
Revenue:			-					
Energy Products and Services	\$	1,017	\$	941	\$	1,073		
Energy Equipment		1,178		1,052		1,305		
Eliminations		(40)		(31)		(35)		
Total revenue		2,155		1,962		2,343		
Gross profit		458		411		497		
Gross profit %		21.3%		20.9%		21.2%		
Selling, general, and administrative		296		285		336		
Operating profit		162		126		161		
Interest expense, net		(16)		(13)		(16)		
Equity income in unconsolidated affiliates		29		48		18		
Other expense, net		(10)		(16)		(28)		
Income before income taxes		165		145		135		
Provision (benefit) for income taxes		44		20		(460)		
Net income		121		125		595		
Net income (loss) attributable to noncontrolling interests		2		(1)		(3)		
Net income attributable to Company	\$	119	\$	126	\$	598		
Per share data:			-					
Basic	\$	0.30	\$	0.32	\$	1.52		
Diluted	\$	0.30	\$	0.32	\$	1.51		
Weighted average shares outstanding:								
Basic	_	394		392		393		
Diluted		397		396		397		
		·		·	· ·	·		

NOV INC. CONSOLIDATED BALANCE SHEETS (In millions)

		March 31, 2024		
ASSETS	(Un	audited)	-	
Current assets:				
Cash and cash equivalents	\$	468	\$	816
Receivables, net		1,867		1,905
Inventories, net		2,278		2,151
Contract assets		814		739
Prepaid and other current assets		261		229
Total current assets		5,688		5,840
Property, plant and equipment, net		1,878		1,865
Lease right-of-use assets		557		544
Goodwill and intangibles, net		2,110		2,012
Other assets		1,072		1,033
Total assets	\$	11,305	\$	11,294
LIABILITIES AND STOCKHOLDERS' EQUITY				
Current liabilities:				
Accounts payable	\$	823	\$	904
Accrued liabilities		767		870
Contract liabilities		533		532
Current portion of lease liabilities		99		94
Current portion of long-term debt		44		13
Accrued income taxes		6		22
Total current liabilities		2,272		2,435
Long-term debt		1,764		1,712
Lease liabilities		564		558
Other liabilities		384		347
Total liabilities		4,984		5,052
Total stockholders' equity		6,321		6,242
Total liabilities and stockholders' equity	\$	11,305	\$	11,294

NOV INC. CONSOLIDATED STATEMENTS OF CASH FLOWS (Unaudited) (In millions)

(e.ic)		Three Months Ended					
		March	1 31,				
	2	024		2023			
Cash flows from operating activities:	<u></u>						
Net income	\$	121	\$	125			
Adjustments to reconcile net income to net cash used in operating activities:							
Depreciation and amortization		83		77			
Working capital and other operating items, net		(282)		(404)			
Net cash used in operating activities		(78)		(202)			
Cash flows from investing activities:							
Purchases of property, plant and equipment		(69)		(57)			
Business acquisitions, net of cash acquired		(243)		_			
Other		1		5			
Net cash used in investing activities		(311)		(52)			
Cash flows from financing activities:							
Borrowings against lines of credit and other debt		83		1			
Cash dividends paid		(20)		(20)			
Other		(20)		(22)			
Net cash provided by (used in) financing activities		43		(41)			
Effect of exchange rates on cash		(2)		_			
Decrease in cash and cash equivalents		(348)		(295)			
Cash and cash equivalents, beginning of period		816		1,069			
Cash and cash equivalents, end of period	\$	468	\$	774			

NOV INC.

RECONCILIATION OF CASH FLOWS FROM OPERATING ACTIVITIES TO FREE CASH FLOW (Unaudited) (In millions)

Presented below is a reconciliation of cash flow from operating activities to "free cash flow". The Company defines free cash flow as cash flow from operating activities less purchases of property, plant and equipment, or "capital expenditures". Management believes this is important information to provide because it is used by management to evaluate the Company's operational performance and trends between periods and manage the business. Management also believes this information may be useful to investors and analysts to gain a better understanding of the Company's results of ongoing operations. Free cash flow is not intended to replace GAAP financial measures.

Three Months Ended

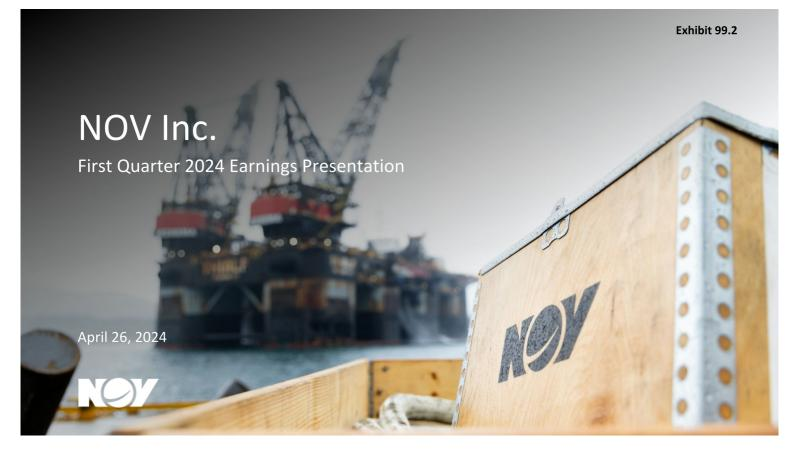
		Marcl	n 31,		
	2024			2023	
ċ		(70)	ċ		(202)
Ş		(78)	Ş		(202)
		(69)			(57)
\$		(147)	\$		(259)

Total cash flows used in operating activities
Capital expenditures
Free cash flow

NOV INC. RECONCILIATION OF ADJUSTED EBITDA TO NET INCOME (Unaudited) (In millions)

Presented below is a reconciliation of Net Income to Adjusted EBITDA. The Company defines Adjusted EBITDA as Operating Profit excluding Depreciation, Amortization, Gains and Losses on Sales of Fixed Assets, and, when applicable, Other Items. Adjusted EBITDA is a ratio showing Adjusted EBITDA as a percentage of sales. Management believes this is important information to provide because it is used by management to evaluate the Company's operational performance and trends between periods and manage the business. Management also believes this information may be useful to investors and analysts to gain a better understanding of the Company's results of ongoing operations. Adjusted EBITDA are not intended to replace GAAP financial measures, such as Net Income and Operating Profit %. Other Items include impairment, restructure, severance, facility closure costs and inventory charges and credits.

restructure, severance, facility closure costs and inventory charges and credits.			Thro	e Months Ended		
	March 3					December 31,
	2024			2023		2023
Operating profit:						
Energy Products and Services	\$	121	\$	112	\$	94
Energy Equipment		95		71		121
Eliminations and corporate costs	\$	(54 ₎ 162	\$	(57) 126	\$	(54) 161
Total operating profit	\$	162	\$	126	\$	191
Operating profit %:						
Energy Products and Services		11.9 %		11.9 %		8.8 %
Energy Equipment Eliminations and corporate costs		8.1 %		6.7 %		9.3 %
Total operating profit %	-	7.5 %		6.4 %		6.9 %
iotal operating profit 79		7.5 /0		0.470		0.5 70
Other items, net:						
Energy Products and Services	\$	_	\$	_	\$	50
Energy Equipment		(4)		(4)		(1)
Corporate Total other items	\$	(3)	\$	<u> </u>	\$	6 55
iotal other items)	(5)	<u>ې</u>	(4)	3	33
(Gain)/loss on sales of fixed assets:						
Energy Products and Services	\$	(1)	\$	(3)	\$	1
Energy Equipment		_		(2)		_
Corporate				1		
Total (gain)/loss on sales of fixed assets	\$	(1)	\$	(4)	\$	1
Depreciation & amortization:						
Energy Products and Services	\$	54	\$	45	\$	48
Energy Equipment		28		29		27
Corporate		1	_	3		2
Total depreciation & amortization	\$	83	\$	77	\$	77
Adjusted EBITDA:						
Energy Products and Services	\$	174	\$	154	\$	193
Energy Equipment		119		94		147
Eliminations and corporate costs	c	(52)	ć	(53)	ć	(46)
Total Adjusted EBITDA	\$	241	\$	195	\$	294
Adjusted EBITDA %:						
Energy Products and Services		17.1 %		16.4 %		18.0 %
Energy Equipment		10.1 %		8.9 %		11.3 %
Corporate Total Adjusted EBITDA %		11.2 %		9.9 %		12.5 %
iotal Aujusteu EBITDA //	-	11.2 /6		3.5 %		12.3 /6
Reconciliation of Adjusted EBITDA:						
GAAP net income attributable to Company	\$	119	\$	126	\$	598
Noncontrolling interests Provision (benefit) for income taxes		2 44		(1) 20		(3)
Interest expense		24		20		(460) 23
Interest income		(8)		(8)		(7)
Equity income in unconsolidated affiliates		(29)		(48)		(18)
Other expense, net		10		16		28
(Gain)/loss on Sales of fixed assets		(1)		(4)		1
Depreciation and amortization Other items, net		83 (3)		77 (4)		77 55
Total Adjusted EBITDA	\$	241	\$	195	\$	294
· · · · · · · · · · · · · · · · · · ·	<u> </u>	271	-	155	-	237



Safe Harbor / Forward Looking Statements

Statements in this presentation, including statements regarding future financial performance, are forward-looking statements within the meaning of the federal securities laws. Statements of hopes, beliefs, expectations, and predictions of future performance are subject to numerous risks and uncertainties, many of which are beyond the Company's control. Actual results may differ materially from the results expressed or implied by the statements made herein or during any presentation of these materials. There are numerous factors that could adversely impact actual results, which include but are not limited to changes in the demand for or price of oil and/or natural gas; potential catastrophic events related to our operations, including weather events such as the effects of hurricanes and tropical storms or climate regulation; protection of intellectual property rights and against cyber-attacks; compliance with environmental laws; changes in government regulations and regulatory requirements, particularly those related to oil and natural gas exploration; compliance with laws related to income taxes and assumptions regarding the generation of future taxable income; risks of international operations, including risks relating to unsettled political conditions, war, the effects of terrorism, foreign exchange rates and controls, international trade and regulatory controls and sanctions, and doing business with national oil companies; changes in capital spending by customers; and delays or failures by customers to make payments owed to us and the resulting impact on our liquidity. NOV's latest Form 10-K, Form 10-Q for the quarter, and other Securities and Exchange Commission filings and published statements contain additional information concerning important risk factors which could cause the company's results to differ materially from those described in the forward-looking statements. NOV is not undertaking any obligation to revise or update publicly any forward-looking statements for any reason.

This presentation contains certain confidential, proprietary, technical and/or financial information related to the Company's business and operations, including information concerning the Company's business plans, contractual relationships and financial structure. No part of this presentation may be disclosed to any third party without the prior written consent of the Company.

© 2024 NOV Inc. All rights reserved

NOV delivers technology-driven solutions to empower the global energy industry.

For more than 150 years, NOV has pioneered innovations that enable its customers to safely produce abundant energy while minimizing environmental impact. The energy industry depends on NOV's deep expertise and technology to continually improve oilfield operations and assist in efforts to advance the energy transition towards a more sustainable future.

NOV powers the industry that powers the world.

@ 2024 NOV In all title account

Q1 2024 Consolidated Results¹

\$2.16_B

\$241_{MM}

\$119_{MM}

Revenue +10% YoY

Adjusted EBITDA²
11.2% Margin

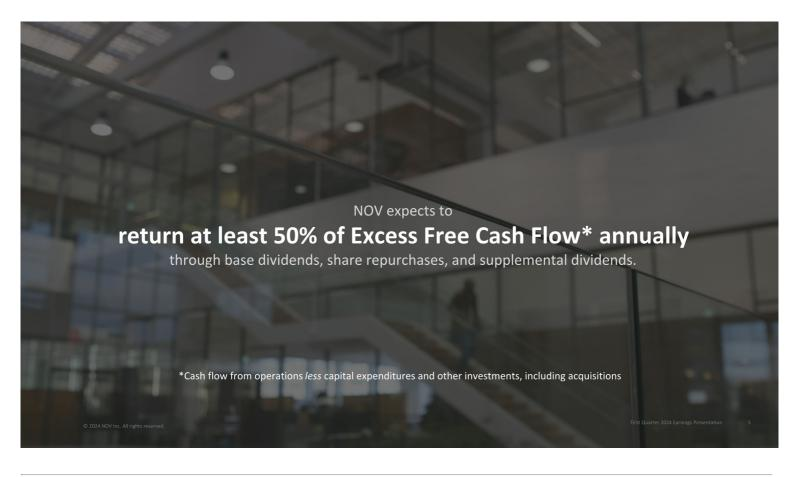
Net Income \$0.30 Fully diluted earnings per share

"NOV's first quarter EBITDA and EBITDA margin were its highest in nine years, and overall, it was a solid start to 2024."

-Clay Williams, Chairman, President, and CEO

¹ Form 10-Q for the quarter ended March 31, 2024.

Adjusted EBITDA is a non-GAAP financial measure. See appendix for a reconciliation to the nearest GAAP measure

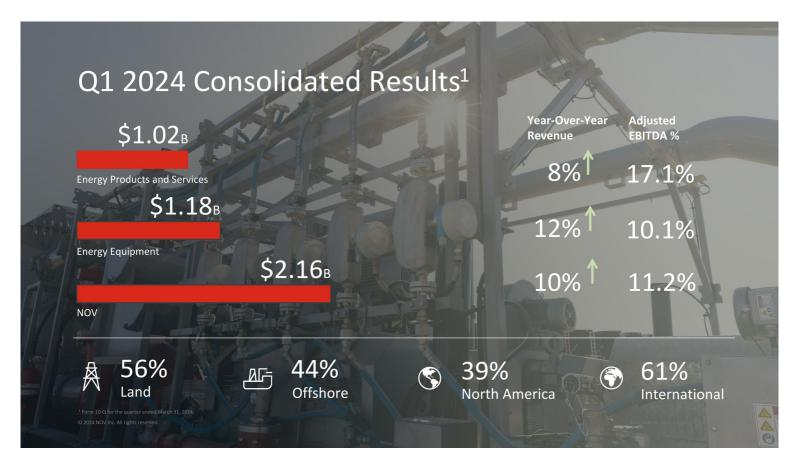


NOV Expects to Return at Least 50% of Excess Free Cash Flow¹ **Return of Capital Plan** to Shareholders Sustainable Base Dividends Expect to increase base dividend by 50% in June Maintain Leverage **Targets** Gross Debt =<2:1 **Cash Flow** High return Net Debt =< 1:1 **Opportunistic Share Excess Free** investments in Return at from Repurchases Growth Capex or least 50% Cash Flow¹ \$1B Authorization **Operations** M&A Maintain Asset Base + \$200m - \$250m Supplemental Dividend² Annual true-up to achieve minimum return of 50% of Excess Free Cash Flow²

directors. © 2024 NOV Inc. Proprietary and confidential.

² Supplemental dividend is expected to be paid annually beginning in May 2025 to coincide with the annual shareholders meeting subject to the approval of the board of





Energy Products and Services

\$1.02в

Q1 2024 Revenue

17.1%

Q1 2024 Adjusted EBITDA %

in millions	1Q24	Sequential Variance	Year-Over-Year Variance
Revenue	\$1,017	(5)%	+8%
Adjusted EBITDA	174	(10)%	+13%
Adjusted EBITDA %	17.1%	-90 bps	+70 bps

Growing demand from international and offshore markets in addition to market share gains in North America helped drive improved revenue and profitability.

© 2024 NOV Inc. All rights recogned



Energy Equipment

\$1.18_B

Q1 2024 Revenue

10.1%

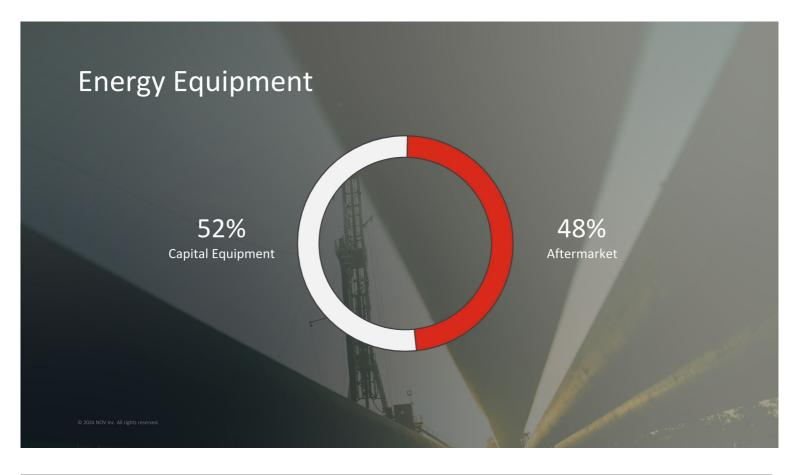
Q1 2024 Adjusted EBITDA %

in millions	1Q24	Sequential Variance	Year-Over-Year Variance
Revenue	\$1,178	(10)%	+12%
Adjusted EBITDA	119	(19)%	+27%
Adjusted EBITDA %	10.1%	-120 bps	+120 bps
Ending Backlog	3,955	(5)%	+3%
Orders, net	390	(48)%	(23)%
Book-to-Bill	77%		A COLUMN TO SERVICE STATE OF THE PARTY OF TH

Improved revenue and profitability were primarily the result of strong execution on the segment's capital equipment backlog and improved demand for aftermarket products and services.

Ending backlog increased \$115MM year-over-year and outlook for capital equipment remains positive.

© 2024 NOV Inc. All rights reserved



Q1 2024 Significant Achievements

NOV's Kaizen™ enabled a customer's rig automation project to win leading operator's Engineering Excellence Award

The customer reported that all Kaizen-enabled wells surpassed benchmark performance in lateral drilling, with 75% exceeding benchmarks in intermediate drilling. The Kaizen application preemptively addresses operational challenges and improves the rate of penetration using artificial intelligence.

Awarded a contract for a green hydrogen deoxygenation and dehydration package

NOV's first order for hydrogen treatment technologies was received after completing an extensive engineering process study for treating hydrogen gas downstream from an electrolyzer. With more than 35 years of gas processing and treatment experience, NOV is well positioned for future opportunities within the budding hydrogen market.

Awarded an order for 20,000 psi (20K) subsea equipment for an ultra-deepwater drillship

NOV's success in securing contracts for all 20K BOP stacks ordered to date is based on our ability to deliver ground-breaking technology and execute projects that support customers' and end users' requirements, including reaching previously inaccessible reservoirs.







© 2024 NOV Inc. All rights reserved.

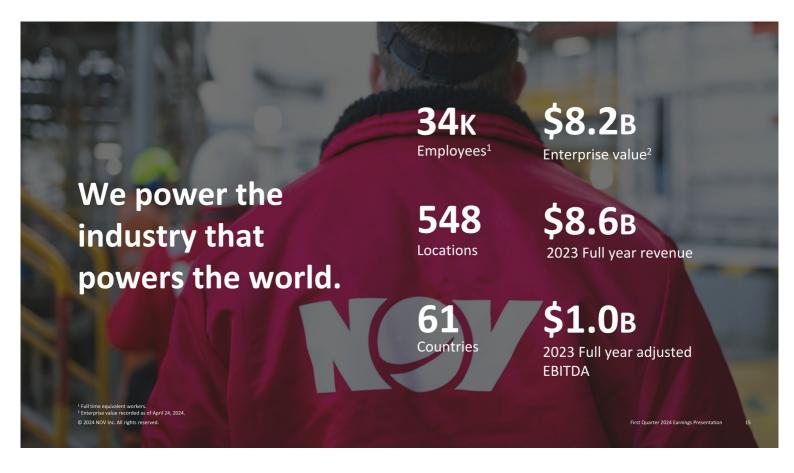
Outlook: Q2 2024 and FY 2024

Year-Over-Year (2Q'23 vs 2Q'24)

NOV	Revenue	Improve 1% - 5%
NOV	Adj. EBITDA	In the range of \$260MM to \$280MM
FDC	Revenue	Improve 1% - 5%
EPS	Adj. EBITDA	In the range of \$180 - \$190
EE	Revenue	Improve 1% - 5%
LL	Adj. EBITDA	In the range of \$135 - \$145
		Year-Over-Year (FY'23 vs FY'24)
NOV	Revenue	Growth in the mid-single digit percent range
NOV	Adj. EBITDA	In the range of \$1.10B to \$1.25B
	Capex	\$330MM

¹ Guidance is based on current outflook and plans and is subject to a number of known and unknown uncertainties and risks and constitutes "forward-looking statements" within the meaning of Section 21E of the Securities Exchange Act of 1934 as further described under "Safe Harbor / Forward-looking Statements". Actual results may differ materially from the guidance set forth above.

© 2024 NOV inc. All rights reserved.





Reconciliation of Adjusted EBITDA to Net Income (Unaudited)

•	•		•					
(Continued on next page)	Three Months Ended				Year End			
		March			December 31,		December 31,	
in millions	2024		2023		2023		2023	
Operating profit:								
Energy Products and Services	\$	121	\$	112	\$	94	\$	507
Energy Equipment		95		71		121		371
Eliminations and corporate costs		(54)		(57)		(54)		(227)
Total operating profit	<u> </u>	162	Ś	126	Ś	161	Ś	651
. sam special grant								
Other items, net:								
Energy Products and Services	\$		\$		\$	50	\$	53
Energy Equipment	Ÿ	(4)	Ÿ	(4)	Ÿ	(1)	Ÿ	(14)
Corporate		1		(-7)		6		12
Total other items	\$	(3)	c	(4)	\$	55	Ś	51
Total other items		(3)		(4)	>		- J	31
(Gain)/loss on sales of fixed assets								
Energy Products and Services	\$	(1)	\$	(2)	\$	1	\$	(1)
	ş	(1)	Ş	(3)	ş	1	ş	(1)
Energy Equipment		-		(2)		-		(3)
Corporate				1				1
Total (gain)/loss on sales of fixed assets	\$	(1)	\$	(4)	\$	1	\$	(3)
Depreciation & amortization:								
Energy Products and Services	\$	54	\$	45	\$	48	\$	183
Energy Equipment		28		29		27		110
Corporate		1		3		2		9
Total depreciation & amortization	\$	83	\$	77	\$	77	\$	302
Adjusted EBITDA:								
Energy Products and Services	\$	174	\$	154	\$	193	\$	742
Energy Equipment		119		94		147		464
Eliminations and corporate costs		(52)		(53)		(46)		(205)
Total adjusted EBITDA	\$	241	\$	195	\$	294	\$	1,001
Adjusted EBITDA margin:								
Energy Products and Services		17.1%		16.4%		18.0%		18.2%
Energy Equipment		10.1%		8.9%		11.3%		9.9%
Corporate								- 1070
Total adjusted EBITDA margin	-	11.2%		9.9%		12.5%		11.7%
. Otal adjusted Est. St. Margin.		11.270		3.370		12.570		11.770
© 2024 NOV Inc. All rights reserved.					Firs	t Quarter 2024 Ea	rnings Presentation	17

Reconciliation of Adjusted EBITDA to Net Income (Unaudited)

			Year Ended					
		March		Dec	cember 31,	December 31,		
in millions	2024	_	2023	_	2023		2023	
Reconciliation of Adjusted EBITDA:								
GAAP net income attributable to Company	\$	119	\$ \$12	5 \$	598	\$	993	
Noncontrolling interests		2	(1)	(3)		(8)	
Provision (benefit) for income taxes		44	2	0	(460)		(373)	
Interest expense		24	2	1	23		88	
Interest income		(8)	(8)	(7)		(28)	
Equity income in unconsolidated affiliate		(29)	(48)	(18)		(119)	
Other expense, net		10	1	5	28		98	
(Gain)/loss on sales of fixed assets		(1)	(4)	1		(3)	
Depreciation and amortization		83	7	7	77		302	
Other items, net		(3)	(4		55		51	
Total Adjusted EBITDA	\$	241	\$ 19	5\$	294	\$	1,001	

© 2024 NOV Inc. All rights reserved.



© 2024 NOV Inc. All rights reserved.